#### **Cupertino Amateur Radio Emergency Service**

**Topic:** Operating Changes & PSA Message Handling

Speaker: Jim Oberhofer KN6PE, EC Cupertino ARES

**Date:** Thursday, 06-January-2005, 19:30

**Event:** Cupertino ARES meeting, Orientation Training

# Operating Changes & PSA Message Handling



Operations Phase	Description		
Preparedness	CARES members will spend the bulk of their time and is characterized as a period when no emergency situation exists or none is imminent.		
Increased readiness	On receiving a warning, or observing that an emergency situation is imminent, or at the request of the City, the CARES can increase its readiness.		
Initial Response	CARES is activated by a local declaration of an emergency, or in the event of a self-announcing natural disaster. Usually characterized as the 1 <sup>st</sup> 8 hours of an event. Initial response will be from the field.		
Extended Response	Event will run for an extended time, multiple operational periods. Extended resource and staffing plans are developed.		
Recovery  Cupertino  ARES/RACES	As the immediate threat to life, property, and the environment subsides and standard comm systems are brought back on line, CARES may be deactivated in part or in its entirety.		

Initial Response Operations – Overview (SOP 5.1.3)

#### **Initial Response Ops – Objectives**

- CARES is formally activated.
- The City EOC management team receives a preliminary safety assessment.
- The Communications Action Plan is developed and approved.

#### **Activities**

- CARES members are notified of the emergency
- Cupertino Emergency Net is activated
- Check into the Cupertino Emergency Net; pass traffic when requested
- Individual responders determine their availability to take field assignments
- Report preliminary damage or casualty assessments from your immediate area



Conclusions from the 13-Nov-04 S.E.T.

- What information does the EOC need?
- How do we manage the net prior to the EOC coming on-line?
- How does CERT, MRC, and the rest of the community find us?
- How do we handle CERT, MRC, and other walk-in traffic?
  - Collecting
  - Sorting
  - Prioritizing
  - Organizing
  - Transmitting



### **EOC Operations**

#### **Information Management**

#### What we can expect from the Community...

- Requests for assistance will be greater than the City's ability to respond
- Everyone's individual problem will be perceived as their most critical
- We will encounter a range of emotions including: stress, anxiety, anger

#### What we can expect from the EOC...

- Initial EOC activities will be focused on getting set up, staffed, and developing a situation assessment
- EOC will develop action plans for each operational period...
  - What do they need to know?
  - What needs to get done?
  - What resources do they have or need?
- The focus will be on providing the most good for the most people



### **EOC Operations**

**Information Management** 

#### Plan...

- 1. Marsha to work with County Fire, Cupertino Disaster Council to define information requirements
- 2. CARES, CERT, MRC to integrate requirements into their respective operations plans and drills

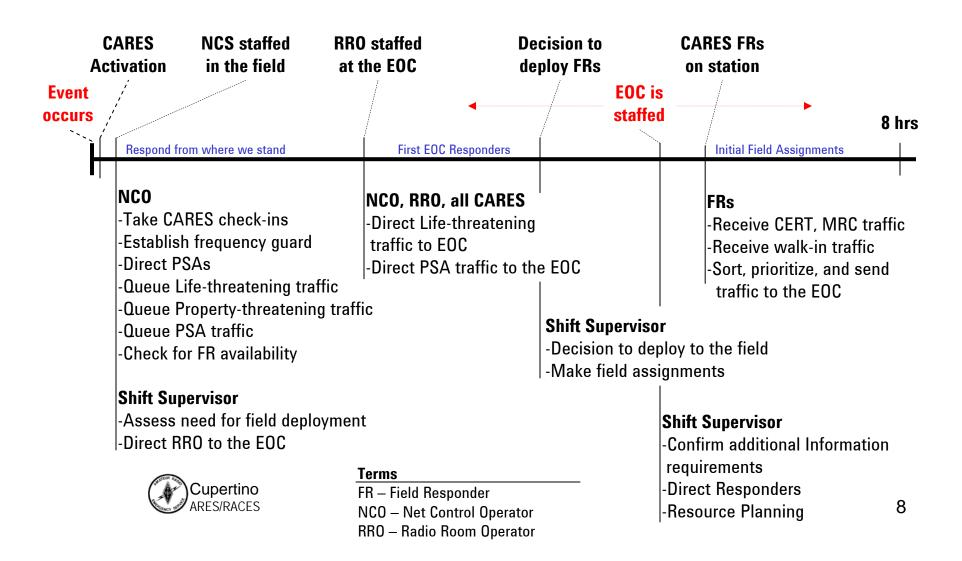


Conclusions from the 13-Nov-04 S.E.T.

- What information does the EOC need?
- How do we manage the net prior to the EOC coming on-line?
- How does CERT, MRC, and the rest of the community find us?
- How do we handle CERT, MRC, and other walk-in traffic?
  - Collecting
  - Sorting
  - Prioritizing
  - Organizing
  - Transmitting



Refining Initial Response Operations – Self-Evident Event Scenario



#### 1. Activation Authorization

 "During self-announcing natural disasters, CARES members may self-dispatch and commence windshield surveys to provide situation status and preliminary damage assessments provided it is safe to do so.



- "CARES members may also respond to Mutual Aid requests and may become part of the Santa Clara County Operational Area ARES/RACES team.
- "For all other events (natural and man-made), requests for DSWs will be announced via telephone, courier, radio, and television.
- "Volunteers will not respond to any act of terrorism unless specifically requested by the EOC or their City contact person."
  - -- Emergency Operations Plan, Part I, Section XI, City of Cupertino

#### 2. Queueing up the traffic

Cupertino Amateur Radio Emergency Service PART 6 Forms Standard Operating Procedures

0200F N	CS LOG 1	. INCIDENT NAM	ME SET	2. DATE 11/13/04	
(3) Msg ID	(4) Priority	(5) Time in	(6) Originating Station	(7) Receiving Station	(8) Time Ack
61	E	940	K66 PHO	€0<	
02	U	10:10	KGG PHO	266	
03	U	10:11	ц	EOC	
04	v	10:13	KCODK	to c	
62	ν	10:35	KG TOF	.EOC	
06	v	10:27	KGODK	EOC	
67	Ę	10:32	K6 ROF	EO C	
0.8	Œ	10.36	WZ KDX	EOC	
09	E	10:45	KC 6 PJJ	€0c	
10	E	10:47	57.0	20	
1)	E	10:48	W2 KXX	€00	
12	₩ E	10.50	WGTWF	₽6c	
13	٤	10:5	K6 F07	EO L	
14	E	10:56	KGTWF	EOC	
15	E	10:58	WZKDX	Eoc	
-16	4	11:03	KGG OFT	øe −	
rtino	- 15	11:0 R	K107417	80c	


#### Initial Response Operations – From where we stand

NCO

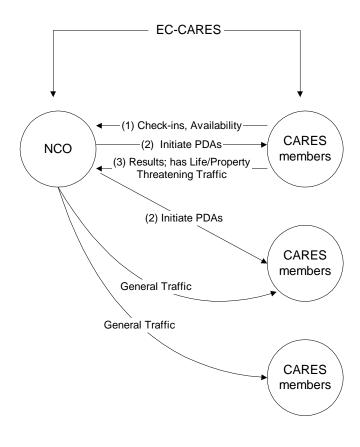
- -Check-ins
- -Establish frequency guard
- -Direct PSAs
- -Queue Life-threatening traffic
- -Queue Property-threatening traffic
- -Queue PSA Traffic
- -Check for FR availability

#### **Shift Supervisor**

- -Assess need for field deployment
- -Direct RRO to the EOC

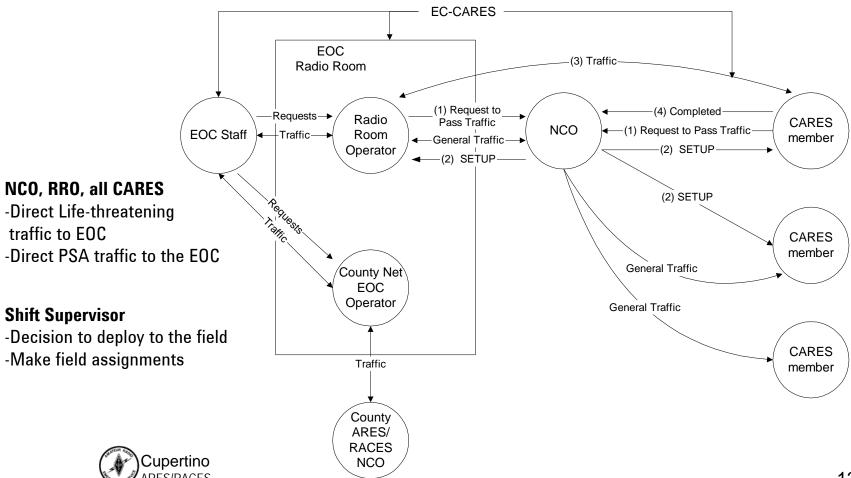




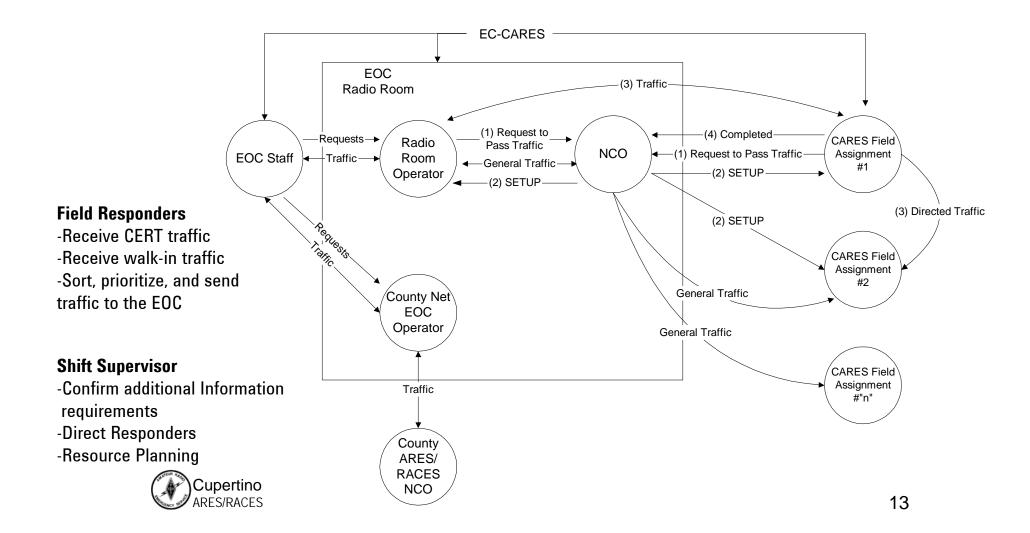


#### **Initial Response Operations**

- First EOC Responders, Initial Field Assignments



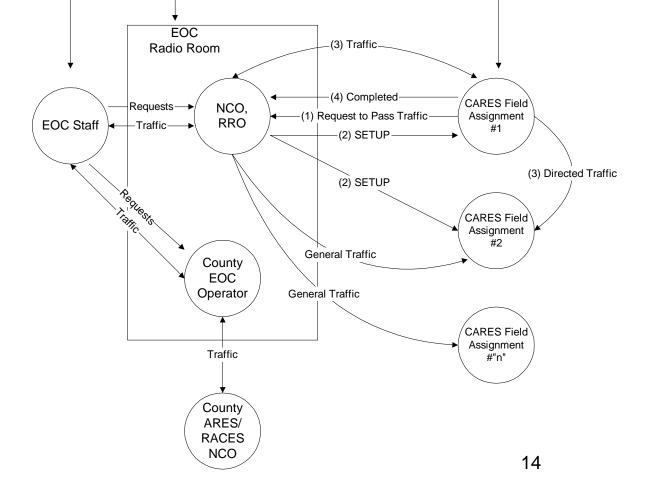
Initial Response Operations – High Traffic Volume



#### Extended Response Operations – Low Traffic Volume

#### Shift Supervisor, RRO, FRs

- -Maintain staffing levels
- -Respond to new requests from EOC, Served Agencies
- -Pass traffic as required
- -Health & Welfare checks with field responders



**EC-CARES** 



Conclusions from the 13-Nov-04 S.E.T.

- What information does the EOC need?
- How do we manage the net prior to the EOC coming on-line?
- How does CERT, MRC, and the rest of the community find us?
- How do we handle CERT, MRC, and other walk-in traffic?
  - Collecting
  - Sorting
  - Prioritizing
  - Organizing
  - Transmitting



### **Field Responder Locations**

#### Initial CARES and CERT Convergence Locations

#### **Purpose**

- Support city-wide data collection from CERT, MRC, community walk-ups
- Identify specific locations known by all Cupertino volunteers

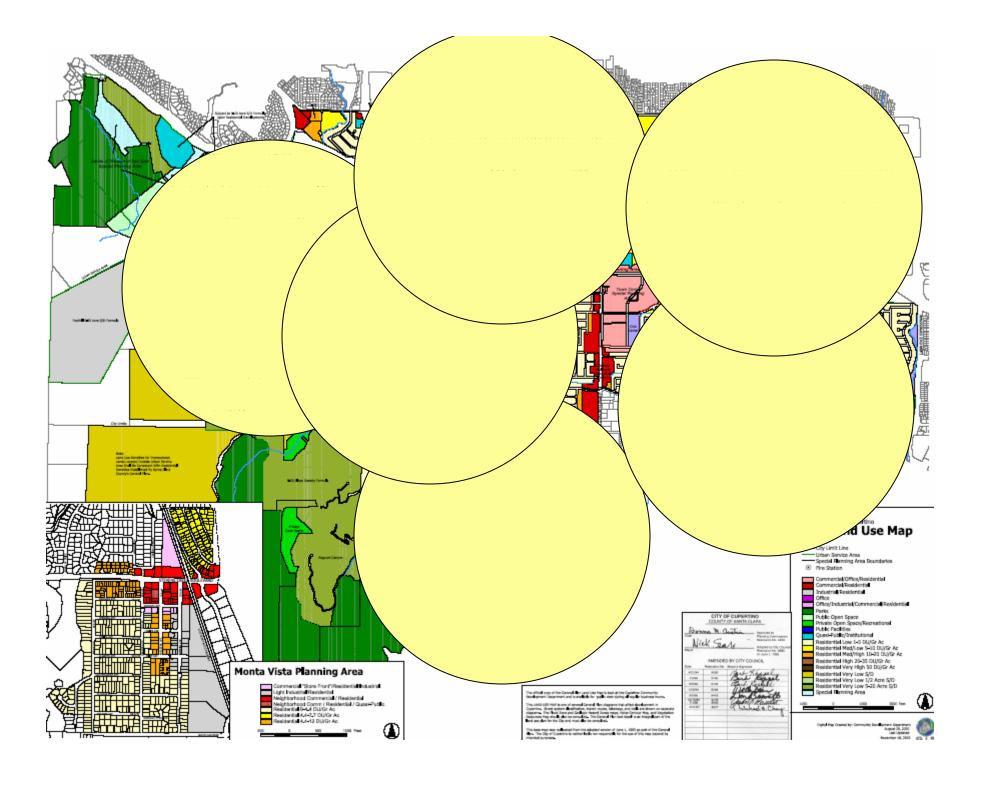
#### **ARK Locations**

- Valco Shopping Center, behind JCPenny
- Hyde Junior High School
- Garden Gate Elementary School
- Business Location (PENDING NW corner Bubb and McClellan)

#### **Other Locations**

- Seven Springs Fire Station
- Monta Vista Fire Station





### **Field Responder Locations**

Extended Response Operations, other CARES Locations

#### **Purpose**

Support specific requirements of Served Agencies

#### Resources may be re-deployed as the needs change

- Quinlan Center Shelter
- NovaCare Medical Center
- Cupertino Fire Station
- Seven Springs Fire Station
- Monta Vista Fire Station
- Cupertino Sanitary District
- Various Rover Assignments



Conclusions from the 13-Nov-04 S.E.T.

- What information does the EOC need?
- How do we manage the net prior to the EOC coming on-line?
- How does CERT, MRC, and the rest of the community find us?
- How do we handle CERT, MRC, and other walk-in traffic?
  - Collecting
  - Sorting
  - Prioritizing
  - Organizing
  - Transmitting



### **Data Collection**

#### **CARES Preliminary Safety Assessment Form**

#### **Purpose of the Form**

- Preliminary Safety Assessment
- Supports the initial information roll-up for the EOC

#### **Approach**

- One report submitted by each member
- Aligns with the CERT terminology
- Covers...
  - Medical
  - Structure
  - Hazards, and
  - Access



Cupertino Amateur Radio Emergency Service PART 6 Forms Standard Operating Procedures

Majohhoshood/Massa

Preliminary Safety Assessment Form - Field

Assessm	ent Date/time:	Neighborhood/Street:		
Perform	ed by:	Map Coordinates:		
				Number of Units Surveyed:
Ref	Category	Subcategory	Count	Notes
1.1	Injuries, Minor	Able to walk away from the incident		
1.2	Injuries, Delayed	Regular breathing, and Capillary refill <2 sec, and Answers questions, responds to commands		
1.3	Injuries, Immediate	Rapid Breathing >30/min, or capillary refil >2 sec, or Confused, discriented		
1.4	Injuries, Presumed Dead	Unconscious, no respiration		
2.1	Structure, Light Damage	Superficial Damage     Broken Windows     Cracked or fallen plaster     Main damage is to contents		
2.2	Structure, Moderate Damage	Large amount of cracking on exterior     Small cracks around doors and foundations     No cutward sign of structural damage		
2.3	Structure, Heavy Damage	Partial or full collapse     Building is off foundation     Structural damage to the building		
3.1	Hazards	Fire, Any situation		
3.2	Hazards	Gas Leaks		
3.3	Hazards	Sewer Leaks		
3.4	Hazards	Water Main Breaks		
3.5	Hazards	Electrical Power, Lines Down. Power in the neighborhood?		
4.1	Access	Roads blocked Other Obstructions		

Rev 3.2 8/2/2003

### **Data Collection**

Cupertino City Scan Form (Draft)

#### **Purpose of the Form**

 Used by CERT members for damage and injury reporting

#### **Approach**

- Piloted during the 13-Nov-04 S.E.T.
- Covers...
  - Medical
  - -Structure
  - -Hazards




Obsert semate) and addresses as	
Street name(s) and addresses su	urveyed
is the power out?	Do you have water pressure?
Valk down the street and ide	entify as much information as possible:
	many de maen membaden de peccanic.
Number of immediate injuries	
Addresses of collapsed building	10
Addresses of conspect banding	
Addresses of fires	
Addresses of Tires	
Addresses of Hazards (Gas, elec	trical, sewer)
Do you have anyone who ca CERT	an volunteer outside the neighborhood?
Ham Radio	
Translator Other skill	
List any special needs on the ba	ck
Reported by	
Address	Date/Time
Cupertino Fire Stevens Creek / Visi Monta Vista Fire Stevens Creek / Fo	

### **Data Collection**

Plan to align, converge

#### Plan

- Develop a common understanding of data collection requirements
- Develop and converge on a common set of data collection tools (forms), i.e.:
  - Summary data collection (for CARES/CERT)
  - Individual data collection (from walk-ins)
- Need alignment of expectations with organized neighborhoods
- Incorporate into existing training plans









## **Preliminary Safety Assessment**What is it?

#### **Situation**

- The Cupertino EOC needs a rapid assessment of the state of the city so that response resources can be assigned to have the maximum impact.
- During city-wide disasters, regular communications channels may be disrupted, leaving EOC decision-makers with little information to go on.



## **Preliminary Safety Assessment**What is it?

#### Response

 CARES is chartered to provide Preliminary Safety Assessment information when a disaster occurs.

#### **Definition**

- A Preliminary Safety Assessment report occurs early during an emergency. While information will be fragmented and incomplete, it will provide the City with a a preliminary assessment of the damage so the EOC can determine the type of response that must be made to save lives and protect property.
- Early damage assessment reports should not be delayed by getting mired in detail in an effort to obtain more extensive Damage Assessment information.



## Preliminary Safety Assessment When do we use it?

#### **Self-evident Events**

 Earthquakes... These events have the potential significant damage throughout the Bay Area.

#### **Non-evident Events**

- Flooding... May be localized to a specific area
- Man-made disasters...
- Others?



#### 1. Once the shaking stops...

#### Take care of yourself...

#### ... your family...

- Determine the condition of your family; apply first aid if necessary.
- Determine the structural soundness of your home; evacuate if necessary.

#### ... your neighborhood...

- Perform the Preliminary Safety Assessment...
  - What you do depends on your situation.
  - Do not put your personal safety at risk.
  - Do not exceed your physical ability to perform the assessment.



#### 2. Collecting the data...

#### Collect information on...

- Injuries
- Structure damage
- Hazards
- Access
- Number of houses surveyed

Assessment DateIT ime:				Neighborhood/Streat:	
erf or	med by:		Map Coordinates:		
			Number Units Surveyed		
Ref	Category	Subcategory	Count	Comments, Locations, Details	
	Injuries, Minor	Able to suik away from the incident			
1.2	Injuries, Delayed	Regular breathing, and Capillary refit <2 sec, and Answers questions, responds to commands			
1.3	Injuries, immediate	Rapid Breathing >30 min. or capillary rafill >2 xec, or Confused, disoriented			
1.4	Injuries , Presumed De ad	Unconscious, no respiration			
2.1	Structure. Light Damage	Superficial Damage     Broken Windows     Cracked or fallen plaster     Main damage is to contents			
2.2	Structure, Moderate Damage	Large amount of cracking on exterior     Small cracks around doors and foundations     No outward sign of structural damage.			
2.3	Streeture, Heavy Damage	Partial or full collapse     Building is of foundation     Structural damage to the building			
3.1	Hazards	Fire: Any fire situation			
3.2	Hazards	Gas Leaks			
3.3	Hazardx	Sever Leaks			
3.4	Hazardx	Water main breaks			
3.5	Hazaids	Electrical Power; Lines down Power in neighborhood?			
4.1	Access	Roads Blocked Other Obstructions			

#### Using...

Preliminary Safety Assessment Form





Assessment Date/Time:	Neighborhood/Street:
Performed by:	Map Coordinates:
	Number Units Surveyed:

Ref	Category	Subcategory	Count	Comments, Locations, Details
1.1	Injuries, Minor	Able to walk away from the incident		
1.2	Injuries, Delayed	Regular breathing, and Capillary refill <2 sec, and Answers questions, responds to commands		
1.3	Injuries, Immediate	Rapid Breathing >30/min, or capillary refill >2 sec, or Confused, disoriented		
1.4	Injuries, Presumed Dead	Unconscious, no respiration		
2.1	Structure, Light Damage	<ul> <li>Superficial Damage</li> <li>Broken Windows</li> <li>Cracked or fallen plaster</li> <li>Main damage is to contents</li> </ul>		
2.2	Structure, Moderate Damage	<ul> <li>Large amount of cracking on exterior</li> <li>Small cracks around doors and foundations</li> <li>No outward sign of structural damage</li> </ul>		
2.3	Structure, Heavy Damage	<ul> <li>Partial or full collapse</li> <li>Building is off foundation</li> <li>Structural damage to the building</li> </ul>		
3.1	Hazards	Fire: Any fire situation		
3.2	Hazards	Gas Leaks		
3.3	Hazards	Sewer Leaks		
3.4	Hazards	Water main breaks		
3.5	Hazards	Electrical Power; Lines down Power in neighborhood?		
4.1	Access	Roads Blocked Other Obstructions		

#### 3. Check into the Net

- Turn on your radio and listen.
- If you are the first person on the frequency and have the capability to perform as an NCS Operator, establish the CARES Emergency Net.
- Check in to the net when check-ins are requested.



#### 4. Prepare your Message

- Message ID -- Assigned by the NCS Operator
- Precedence -- determines the urgency of the message (Life-Threatening, Property-Threatening, Priority, Routine)
- **Destination** -- If omitted, deliver to EOC Planning or Ops Section
- Date/Time -- Time the message was created. If omitted, receiving station enters the Date/Time the message was received.
- Subject -- Short Title
- The Message -- Description of the situation. Includes:
  - » Report Status -- (initial, follow-up, final, correction)
  - » Location -- Include the neighborhood or street name; Include major cross-street



#### 4a. Precedence (Urgency)

- **Life-threatening:** Situations, reports, and updates that might directly result in deploying or prioritizing resources for an incident involving life-saving efforts. When in doubt, **DO NOT** use this designation.
- **Property threatening:** Situations and reports of new threats, revised flood projections, wind direction changes in a major fire, and reports of additional damage from an earthquake aftershock suggesting additional rescue efforts or surveillance.
- **Priority** -- Includes information such as damage reports, correspondence between agency representatives, material and logistics messages, etc.
- **Routine** -- Includes all other information such as welfare inquiries, routine resource requests, shift planning, requests for relief, etc.



4b. Precedence (Urgency)

#### **Handling Mixed Urgency Messages**

- If you have a mix of different message priorities, deliver the specific message priority (Life-Threatening and Property-Threatening) when called.
- Deliver the balance of the report (PRIORITY and ROUTINE) when called.



#### Preliminary Safety Assessment Drill

When: Saturday, 5-Feb, 9:00am to 11:00am

Where: Operate from your home location

Who: All CARES members, one NCS, one SS

What:

 1. Pick 4 messages that you think would be typical of your neighborhood.

How: 1. Net is called at 9:00a, take check-ins

2. Simulate going through the assessment process; Use the PSA data collection form.

3. Over the next hour, CARES members send messages to EOC based on the precedence

4. On-air critique at about 10:45am

5. Secure the net by 11:00am







## Message Handling Report Status

- *Initial* -- This is the first message you send when making a situation report. If you have *EMERGENCY* traffic, then pass this traffic as your first message. If you only have PRIORITY traffic, wait for all *EMERGENCY* traffic to be passed.
- **Follow-up** -- This is the second and subsequent messages you send. Pass your PRIORITY traffic when NCS calls for it. Reference the Message ID assigned to your *Initial* message.
- *Final* -- Let NCS know this is your final message because you are going off-line, being relieved, etc.
- Correction -- Use this status when you are amending a previously sent message. Reference the original by Report ID.



#### Who does what?

#### **Sending Station**

- Creates the message with minimally the (i) Message number,
  - (ii) Precedence, (iii) Subject, and (iv) Text.
- Delivers the message slowly, with breaks.

#### Receiving Station

- Records the message as sent.
- Acknowledges receipt of the message. May ask for fills or repeats.
- Keeps related messages together.
- Routes the message as directed.

#### **NCS Operator**

- Acknowledges stations with traffic and prioritizes by precedence.
- Ensures both sending and receiving station are ready to exchange traffic.
- Assigns the Message ID.



#### Sending an Emergency Report

**KN6PE**: "Net Control, this is KN6PE with EMERGENCY Traffic for EOC"

NCS: KN6PE, acknowledged. EOC, are you ready to copy traffic?

EOC: "EOC is ready"

NCS: KN6PE, your message ID is CD-29. Send your traffic to the EOC.

KN6PE: "EOC, This is Message CD-29.

Subject is: House Fire.

Messages is: House fire at 12345 Woodhill Court. Cross-street

is Prospect and Stelling. Break."

**EOC:** "OK, Continue (with the message)"

**KN6PE**: "One person is trapped inside. Area water pressure

appears to be low. End of Message. This is KN6PE"

EOC: "Acknowledged. This is W9BJX, EOC, back to net."

NCS: Other stations with emergency traffic, please identify now.



#### Sending an initial Situation Report

KN6PE: "Net Control, this is KN6PE with Priority Traffic for the EOC"

NCS: KN6PE, acknowledged. EOC, are you ready to copy traffic?

EOC: "EOC is ready"

NCS: KN6PE, your message ID is CD-30. Send your traffic to the EOC.

KN6PE: "EOC, This is Message CD-30.

**Subject is: Initial Preliminary Damage Assessment Report.** 

Location is: Pinebrook Neighborhood.

Message is: No Injuries. 6 houses with Light Damage. 1 house with Heavy Damage. Power is out in the neighborhood. Break."

EOC: "OK, Continue (with the message)"

KN6PE: "Road the East end of Pinebrook Court. 45 houses surveyed. End

of Message. This is KN6PE"

EOC: "Acknowledged. This is W9BJX, EOC, back to net."

NCS: Other stations with priority traffic, please identify now.



#### **Guidelines**

#### As the Sender...

- During an emergency, say as little as possible, yet convey all of the meaning
- Send as fast as you can write it
- Insert Breaks to confirm the message is getting through

#### As the Receiver...

- Its OK to ask for a "repeat" if you miss any part of a message
- Its OK to ask the sender to slow down

